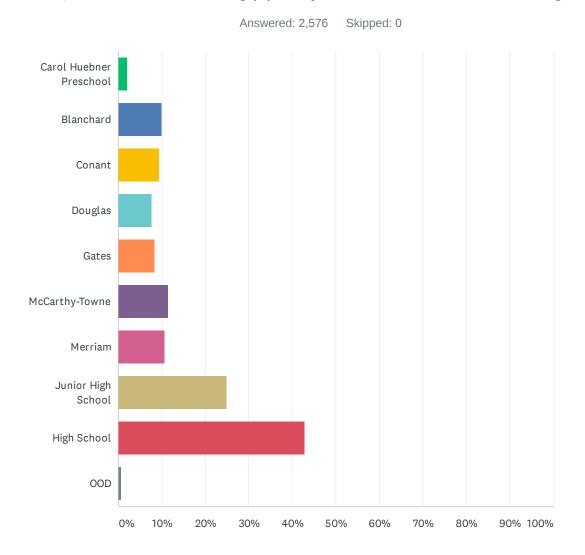
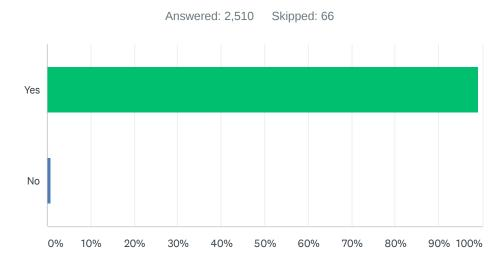
#### Q1 In which building(s) do you have a child attending?



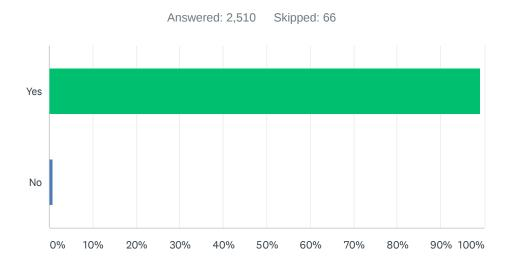
ANSWER CHOICES	RESPONSES	
Carol Huebner Preschool	2.02%	52
Blanchard	10.05%	259
Conant	9.51%	245
Douglas	7.65%	L97
Gates	8.35%	215
McCarthy-Towne	11.41%	294
Merriam	10.64%	274
Junior High School	24.88%	641
High School	42.86% 1,1	L04
OOD	0.58%	15
Total Respondents: 2,576		

#### Q2 Do you have reliable access to the internet in your home?



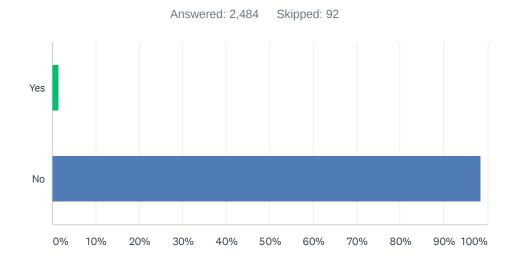
ANSWER CHOICES	RESPONSES	
Yes	99.20%	2,490
No	0.80%	20
TOTAL		2,510

## Q3 Does your child have access to a device to complete distance learning work?



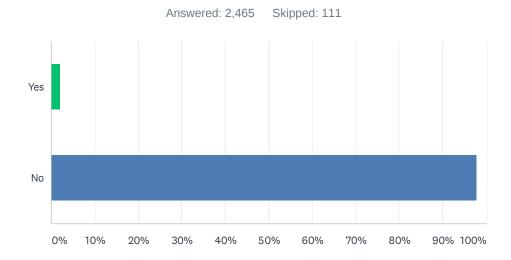
ANSWER CHOICES	RESPONSES	
Yes	99.16%	2,489
No	0.84%	21
TOTAL	2	2,510

#### Q5 Do you need help accessing medical services?



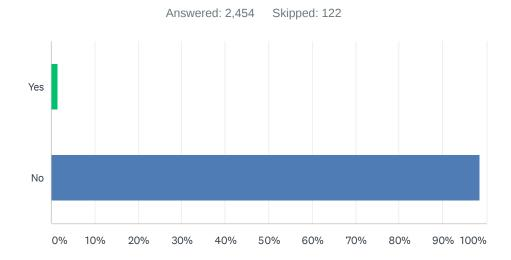
ANSWER CHOICES	RESPONSES	
Yes	1.49%	37
No	98.51%	2,447
TOTAL		2,484

#### Q7 Do you need help accessing mental health services?



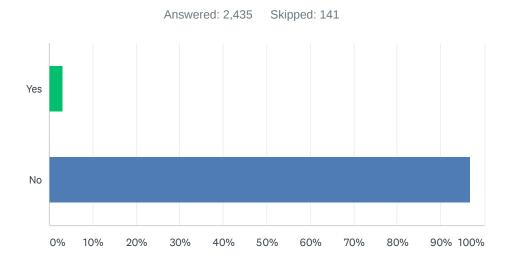
ANSWER CHOICES	RESPONSES	
Yes	2.07%	51
No	97.93%	2,414
TOTAL		2,465

### Q9 Do you need help accessing food or meals?



ANSWER CHOICES	RESPONSES	
Yes	1.39%	34
No	98.61%	2,420
TOTAL		2,454

# Q11 There are supplemental services available to families during this time including unemployment, housing assistance and assistance paying bills. Do you need help connecting with any of these resources?



ANSWER CHOICES	RESPONSES	
Yes	3.16%	77
No	96.84%	2,358
TOTAL		2,435

#### April 2020 Family Check-In Survey (Results published 4/24/2020)

Q12 If you would like us to share your name and information with your town's Community Services Coordinator to contact you, please complete the information below. (\*By completing this information below, you are authorizing us to share your contact information.)

Answered: 16 Skipped: 2,560

ANSWER CHOICES	RESPONSES	
Name	100.00%	16
Company	0.00%	0
Address	0.00%	0
Address 2	0.00%	0
City/Town	100.00%	16
State/Province	0.00%	0
ZIP/Postal Code	0.00%	0
Country	0.00%	0
Email	100.00%	16
Phone number	100.00%	16